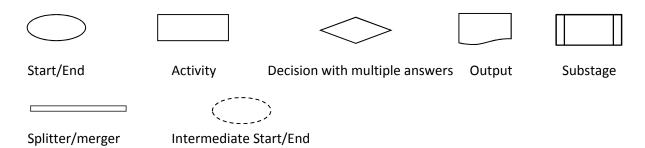
#### Section 4 Flowcharts

#### How to read the flowcharts

### **Symbols**

Standard flowchart that describes the authorisation process, using 6 Unified Modelling Language symbols:



# **Principles**

- > The symbols are linked with directed arrows.
- > It is indicated on the merger symbol if parallel arrows are considered as "And" or "Or".
- Splitter symbol is always considered as "And".
- > The flowchart starts and ends with the same symbol.
- An activity is an action that requires the use of a verb, e.g. Request, Provide, Modify.
- A decision is often an answer to a question. The answer is often binary Yes/ No but may be also multiple alternatives.
- > An output is the result of an action and is often a document either paper based or electronic based.
- Outputs are placed with the recipient.
- The role indicated in the flowchart is to be understood as the role responsible for the activity. Other actors might be supporting but are not specified in the flowchart.
- If there is a time frame defined in the legislation this is indicated where it starts in the activity/ decision/ output by a: (\*).
- > The activities/ decisions/ outputs have been colour coded to indicate if it is:
  - Green = Recommended practice; and
  - Purple = Mandatory according to EU legislation.
- References to legislation are placed next to the relevant activity/ decision/ output in a yellow box.
- The following abbreviations are used for the legal references:
  - o ID Interoperability Directive (EU) 2016/797
  - o IR Regulation (EU) 2018/545
  - AIR Regulation (EU) 2016/796
  - CSM Regulation (EU) 402/2013
  - REG Regulation (EU) 2019/250

## **List of flowcharts**

Stage 1 – Preparation of the application

Stage 1 – Substage 1.1 – Identification of the relevant authorisation

Stage 1 – Substage 1.2 – Processing of the notification

Stage 2 – Pre-engagement

Stage 3 – Conformity assessment

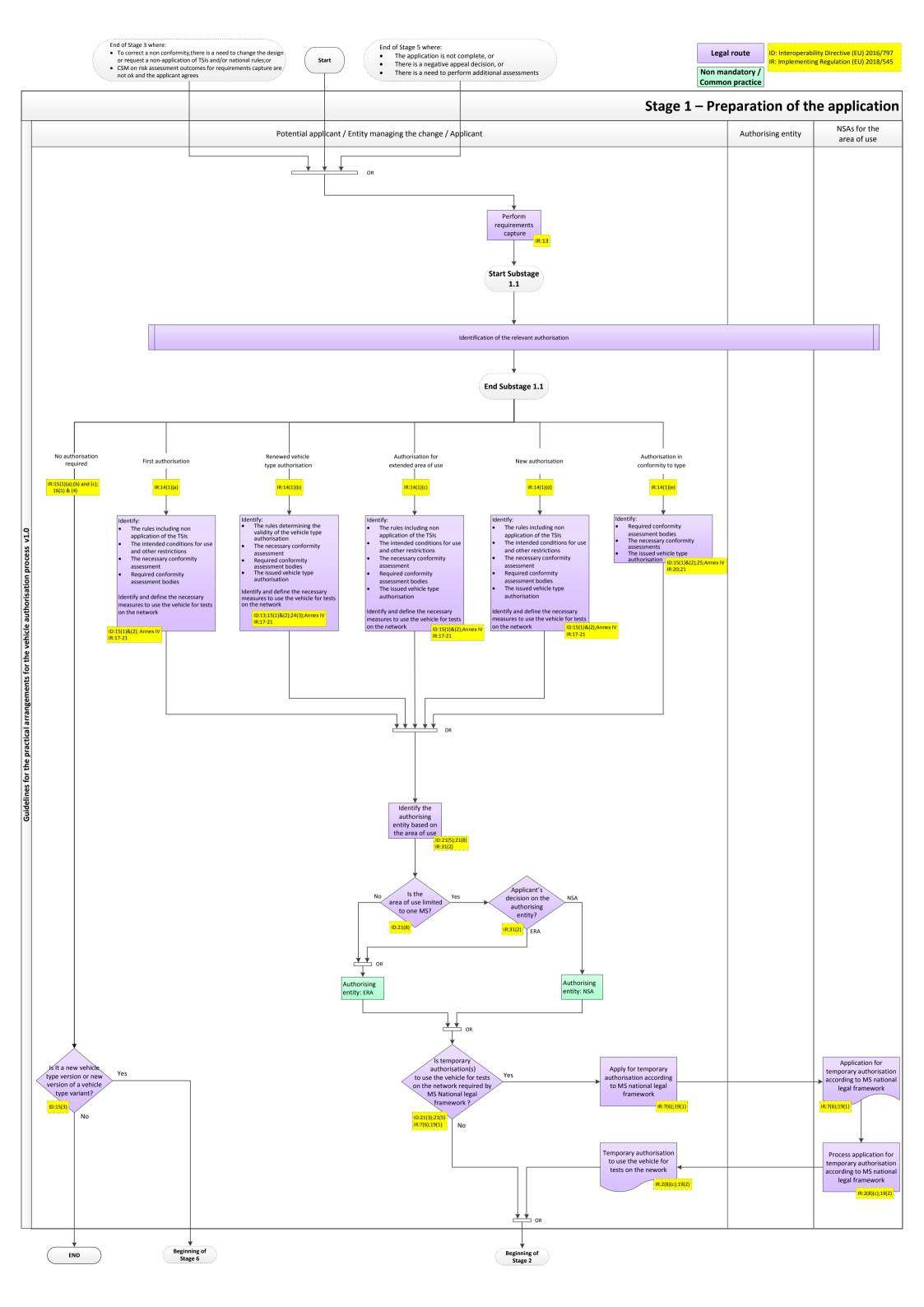
Stage 4 – Submitting the application

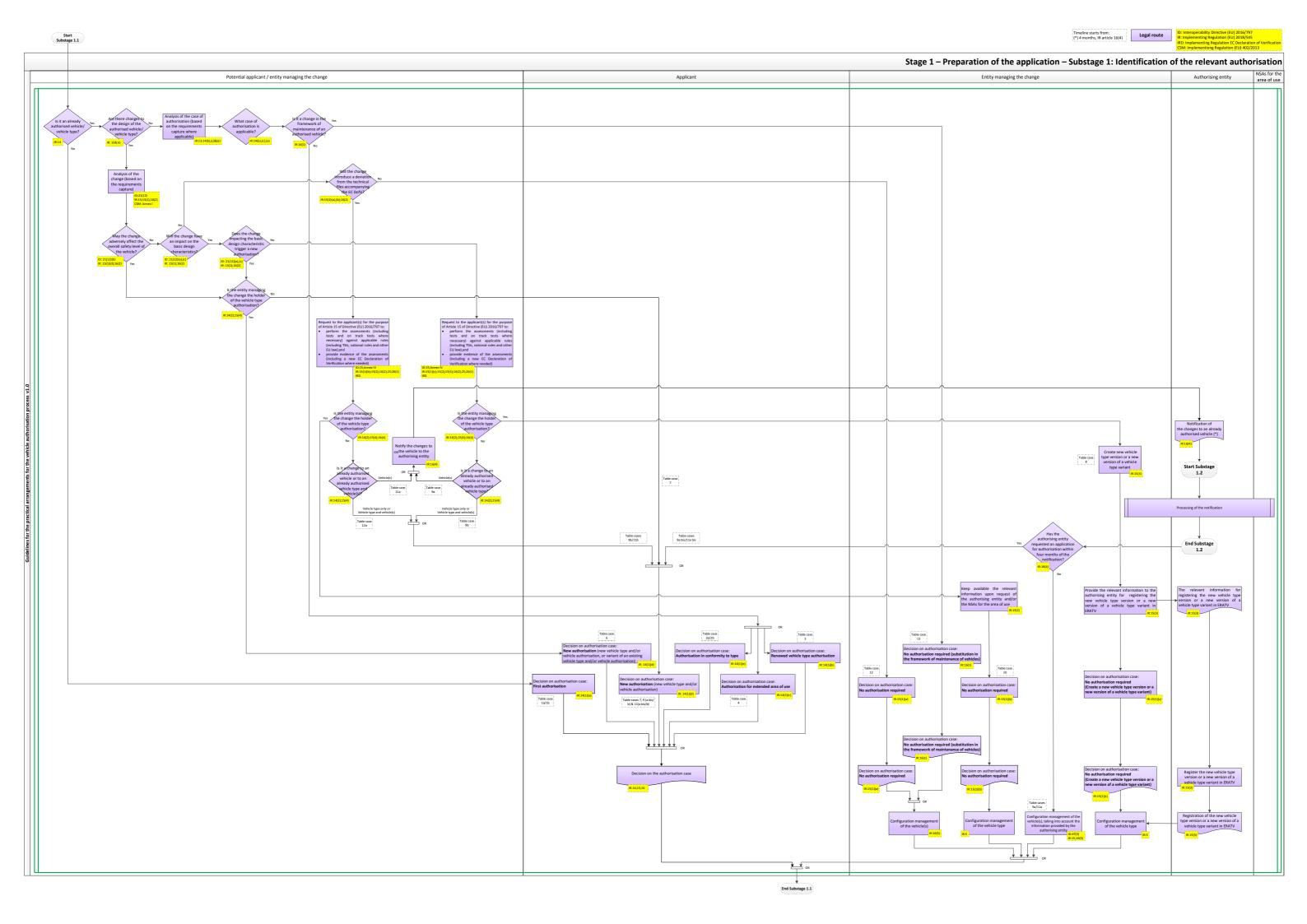
Stage 5 – Processing the application

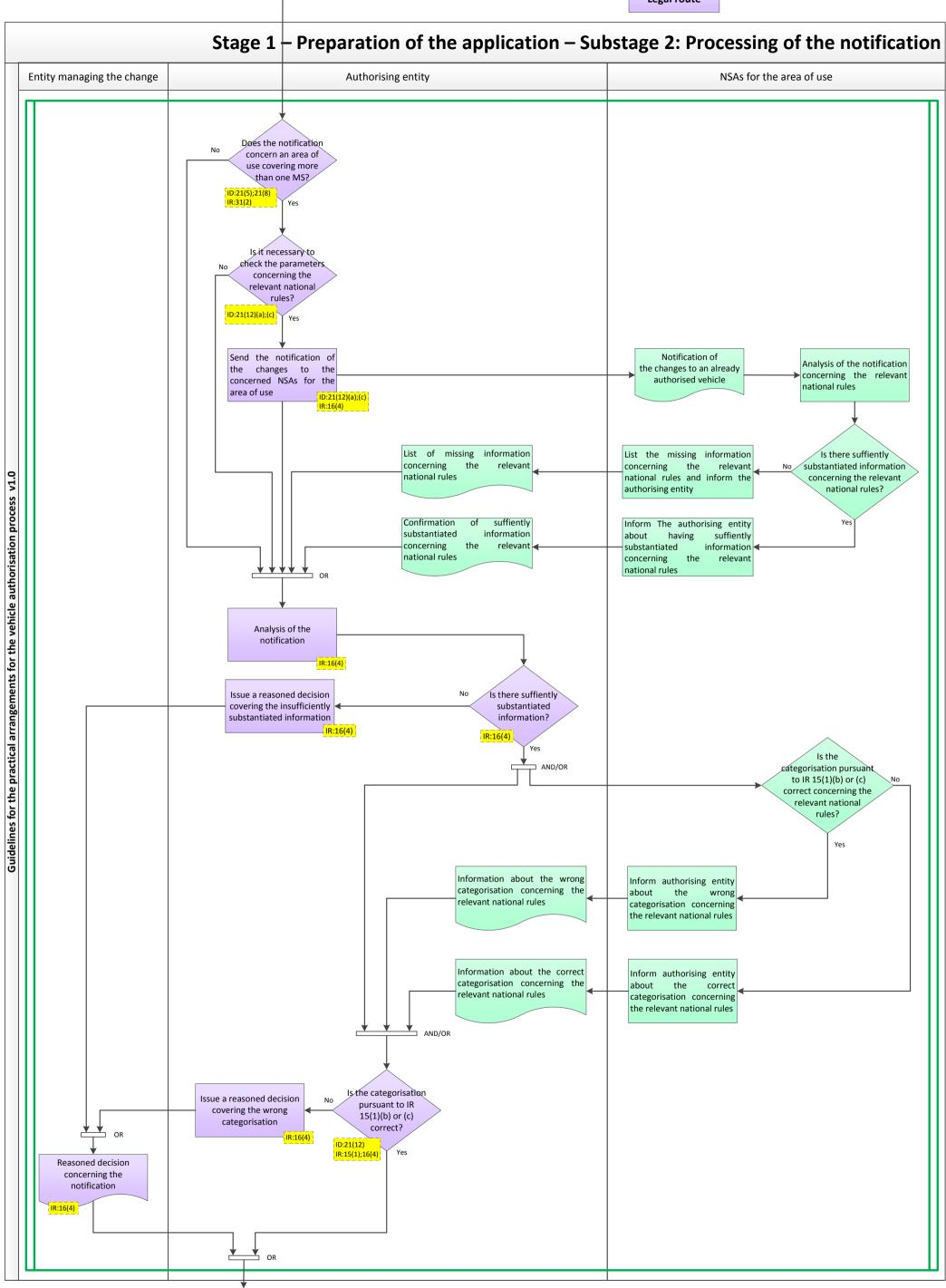
Stage 5 – Substage 5.1 – Arbitration

Stage 5 – Substage 5.2 – Review and appeal

Stage 6 - Final documentation







Substage 1.2

